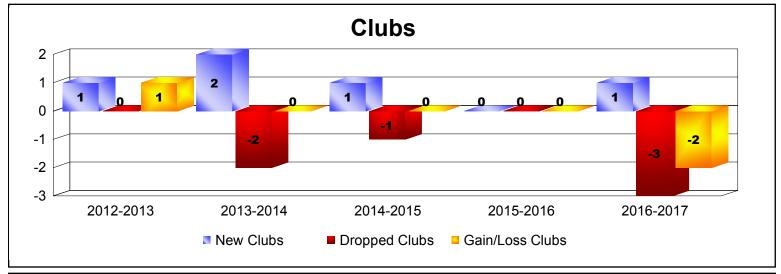
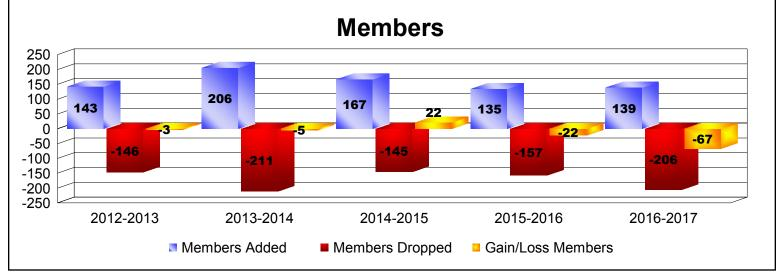
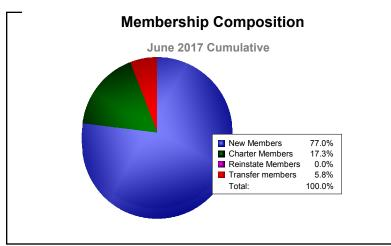
District 107 E

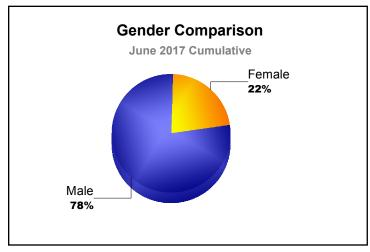
As of June 2017 Cumulative

Year	New Clubs	Dropped Clubs	Gain/ Loss Clubs	New Members	Charter Members	Reinstate Members	Transfer Members	Total Member Added	Total Members Dropped	Gain/ Loss Members
2012-2013	1	0	1	111	26	1	5	143	-146	-3
2013-2014	2	-2	0	132	50	3	21	206	-211	-5
2014-2015	1	-1	0	138	26	1	2	167	-145	22
2015-2016	0	0	0	129	1	1	4	135	-157	-22
2016-2017	1	-3	-2	107	24	0	8	139	-206	-67
Average	1	-1	0	123	25	1	8	158	-173	-15









MBR0065 Page 1 of 1 7/21/2017 12:49:28PM